

C

Webinar On

Documenting large-scale and complex products

Speaker

Sofia Emelianova
Technical Writer
Google Chrome Developer Tools

Who am I?



Hey there!

I'm Sofia.

Technical Writer at Google

Owner of Chrome DevTools documentation

GitHub: @sofiayem

LinkedIn: www.linkedin.com/in/sofia-yemelianova/




Who is this webinar for?

Technical Writers, who:

- Work on large and/or complex products solo
- Start a documentation project from scratch
- Need to bring structure to chaos
- Want to expand sphere of influence on your writers team
- Work less and do more



Overview



- Discover your scope and manage your priorities
- Build an information architecture and content strategy
- Integrate yourself into the development cycle
- Make your progress transparent for management
- Prepare for potential task delegation and onboarding of fellow

Technical Writers

Discover your scope



- Use your product
- Talk to Subject Matter Experts and learn
- Set your technical writing goal

Next? Decompose down to tasks and log into a bug tracker.



Build an information architecture



Information architecture simplified:

- Structure
- Reader experience
- Information discoverability

Of a documentation set



Structure should **follow and guide** the user journey of your product



Example:

Google Cloud Data Catalog is a metadata management service. In Data Catalog,

companies store data about data on their internal resources and databases.



What do you do with a metadata management service?

- 1. Integrate your systems and data sources
- 2. Store, create, and maintain metadata
- 3. Search for metadata across your systems
- 4. Grant and control access to internal users of Data Catalog





Integrate data sources with Data Catalog

Integrate Google Cloud sources

Integrate on-premises sources

Surface files from Cloud Storage

Create custom Data Catalog entries for your data sources

Search

Search for data assets

Search syntax

Manage access

Identity and Access Management

Resource projects

Enable your organization principals to use tags

Docs > Data Catalog > Documentation > Guides

Data Catalog overview

On this page 🗸

Why do you need Data Catalog?

Data Catalog functions

How Data Catalog works

Data Catalog metadata

Search and discovery

Automatic catalog of assets

Catalog non-Google Cloud assets

Access Data Catalog

•••

Data Catalog is a fully managed, scalable metac

Counter example:

Google Chrome Developer Tools is a collection of tools that let you debug everything on the web.

There's no high-level user journey.



```
DevTools - coffee-cart.app/
                                                                                                     (2)
K [0
            Elements
                                  Network
                                            Performance
                                                                     Application
                                                                                   Console >>
                       Sources
                                                           Memory
 <!DOCTYPE html>
                                        Styles
                                                Computed
                                                            Layout
                                                                     Event Listeners
                                                                                     DOM Breakpoints >>
 <html lang="en">
                                                                                    :hov .cls + ₽
                                                                                                       ┫
                                        Filter
  ▶ <head> ··· </head>
... ▼ <body> == $0
                                        element.style {
     <div id="app"></div>
     <!-- disable for Core Web Vitals
                                       body {
                                                                                     index-b859522e.css:64
     measurement -->
                                          font-size: 18px;
     <!-- <div id="invisible"
                                          background: ▶ ☐ rgb(224, 255, 255, 0.15);
     width="200" height="200"></div>
                                          font-family: 'Lobster', Times;
     -->
   </body>
                                       body {
                                                                                          normalize.css:24
 </html>
                                          margin: ▶ 0;
                                       body {
                                                                                     user agent stylesheet
                                          display: block;
                                          margin: ▶ 8px;
                                        Inherited from html
                                       html {
                                                                                          normalize.css:12
                                          line-height: 1.15;
                                          -webkit-text-size-adjust: 100%;
html
      body
```

It's a set of workflow snippets, that web devs can integrate into their workflow.

In this case, the doc structure:

- First level of ToC are sections about panels (tabs).
- There's a separate set of tutorials that teach the basics.
- Important and big features get their dedicated tutorials.



Sources

Sources panel overview

Debug JavaScript

Pause your code with breakpoints

Run snippets of JavaScript

Debug your original code instead of deployed with source maps

Edit and save files with Workspaces

Override files and HTTP response headers locally

JavaScript debugging reference

Debug C/C++ WebAssembly

- Overview of a panel
- Basic workflow 1
- Basic workflow 2
- Basic workflow 2
- Important feature 1
- Important feature 2
- Important feature 2
- Features reference (checkboxes and

nuances)

Extra niche thing



Build a content strategy



Content strategy simplified:

- Planning
- Development
- Management

of content

Now is the time to create a backlog



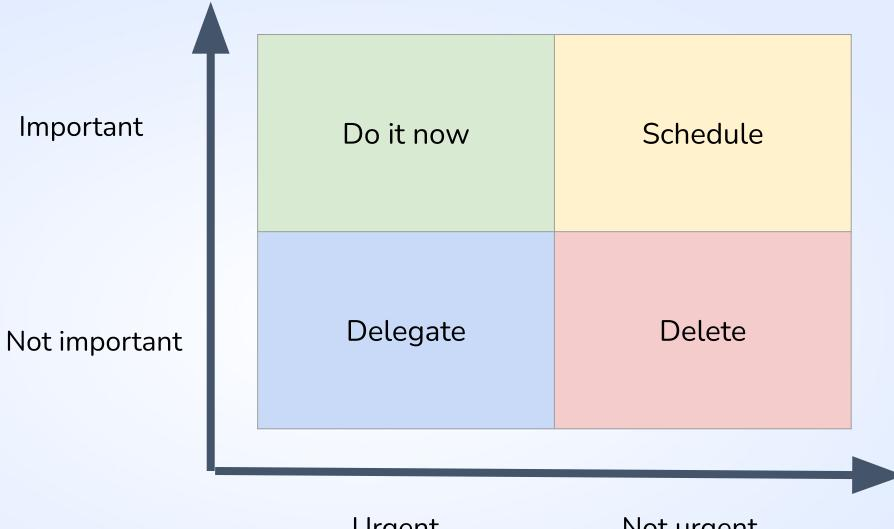
Create a backlog





- Guesstimate T-shirt sizes for your tasks (S, M, L)
 - Avoid XL, though, it means it's not decomposed.
- Divide your work into "streams"
 - New content, content updates, org work, and misc (opt)
- Use the Eisenhower matrix to determine priorities for each stream

Prioritize



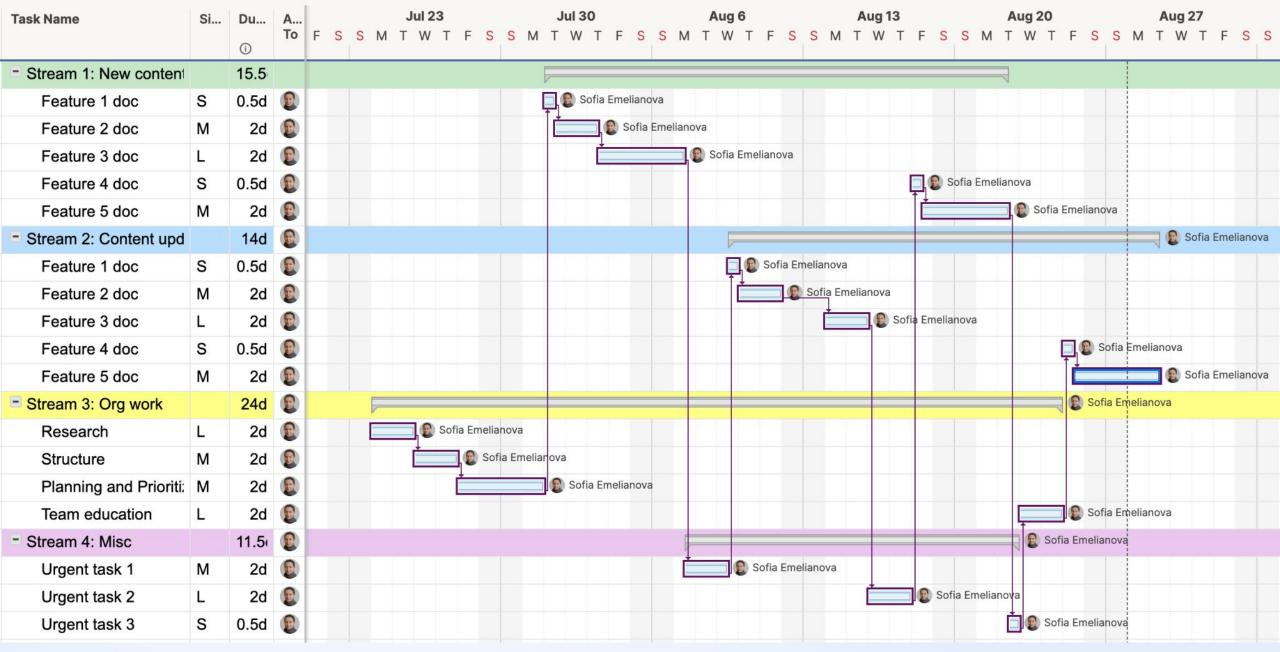
DOCUMENT360

Log your progress

Use a Gantt chart. It helps you:

- Illustrate your work completed over a period of time
- Lets you log dependencies
- Lets you assign tasks to people





DOCUMENT360

Multitasking?

What seems like multitasking is, in reality, rapid context switching.



Context switching has cognitive load

It can take more ~23 minutes to regain focus after a switch.





Deep work

Source: The Cost of Interrupted Work: More Speed and Stress




Make your progress transparent



- Have regular 1-on-1s with your manager
- Make sure they understand the importance of documentation
- Show them the Gantt chart and explain the cognitive load of context switching
- Explain the necessity of organization work

Negotiate for more resources



Justify and request for:


- Additional headcount for full-timers
- Temporary contractors
- Funding for outsourcing

Don't do overtime

It's unsustainable and leads to burnout



Recap




You now have:

- A framework for everything that comes at you
- You can plan ahead
- You communicate progress and pain points
- You're (almost) prepared for delegation


Onboarding

Prepare an onboarding doc with:



- Step-by-step workflows
- List of go-to people and their respective areas
- Overview of tribal knowledge
- Style guide to follow

Bonus: Integrate into the development cycle



- Educate your development team on:
 - Why docs are important
 - What a tech writer does?
 - How to work with a technical writer?

FAQ of a tech writer

- 1. What does the feature do and what it doesn't do?
- 2. Does the user understand all the terms that you used in UI?
- 3. Is the feature always *present / available*? If not, why?
- 4. What are common mistakes that may break it?
- 5. Any side effects?

Integrate into the development cycle

- Get engineering leads on board
- Learn to:
 - Read code and familiarize yourself with the code base
 - Understand "engineer-speak" and read commit logs
 - Contribute to the product directly, if you can



1. Explain where you are, where you're going, and how to get there



2. Make your expectations clear



3. Mentor your directs



4. Delegate only the tasks you know how to do



5. Agree on a timeline



6. Reward and praise effort, not outcome



7. Only carrots, no sticks (IMHO)



8. Trust and let go





Delegation 101 recap

- 1. Explain where you are, where you're going, and how to get there
- 2. Make your expectations clear
- 3. Mentor your directs
- 4. Delegate only the tasks you know how to do
- 5. Agree on a timeline
- 6. Reward and praise effort, not outcome
- 7. Only carrots, no sticks (IMHO)
- 8. Trust and let go



Questions?

Thank You!

